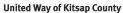


# Kitsap Ahea Transfer of Wealth
































2017 Kitsap Ahea Transfer of Wealth™

"The transfer of wealth opportunity in our region likely represents **one of the most underdeveloped resources** for furthering community betterment projects and programs."


# of Households in the Kitsap Area

106,478

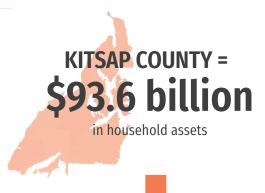




The Kitsap Area has **higher mean and median** net worth than both the United States and Washington State.



# 2017 Kitsap Ahea Transfer of Wealth™



THE **2017 KITSAP AREA TRANSFER OF WEALTH** IS A STUDY COMMISSIONED BY LEAVE 10 KITSAP, A COLLABORATION OF LOCAL NONPROFITS, TO DETERMINE WHAT ASSETS ARE AVAILABLE IN THE KITSAP AREA AND TO ENCOURAGE AND INCREASE CHARITABLE GIVING.


















\$12 billion

will transfer from one generation to another through wills and estates

in the next 10 YEARS



the people of our area left just

1096
of these assets to charity



FOR OUR COMMUNITY



IF INVESTED, COULD SUPPORT ANNUAL GRANTMAKING OF

**\$70 MILLION EVERY YEAR** 

THE TOW MODEL PRODUCES SCENARIOS BASED ON PROJECTIONS OF LIKELY FUTURES, NOT PREDICTIONS OR FORECASTS OF ACTUAL FUTURE OUTCOMES. SCENARIOS ARE DRIVEN BY KEY ASSUMPTIONS ABOUT THE FUTURE, BASED ON HISTORICAL TRENDS. IN ALL CASES, WE WORK TO CREATE CONSERVATIVE SCENARIOS THAT REPRESENT REALISTIC ESTIMATES OF TOW OPPORTUNITIES. THE SCENARIO NUMBERS GENERATED ARE NOT PREDICTIVE BUT RATHER DEMONSTRATE POTENTIAL OR A "LIKELY FUTURE" GIVEN PAST AND CURRENT TRENDS.

## Kitsap Area Net Worth & 10-Year Transfer of Wealth Scenario

Every community has wealth. The table below summarizes the current net worth for the region:

Geography	Zip Code	Households	Current Net Worth	Household Mean Net Worth	Household Median Net Worth	10-Year Transfer of Wealth (Millions)
United States		123,158,887	75 Trillion	\$609,066	\$93,348	
Washington		2,823,946	2 Trillion	\$694,175	\$118,828	
Kitsap County		101,833	89.9 Billion	\$882,519	\$161,416	
KitsapArea		106,478	93.6 Billion	\$878,931	\$161,045	\$12,339
Bainbridge Island	98110	9,883	18.9 Billion	\$1,916,873	\$454,670	\$2,498
Bremerton	98310	8,808	3.4 Billion	\$391,461	\$52,964	\$455
Bremerton	98311	9,727	8.4 Billion	\$864,792	\$193,251	\$1,109
Bremerton	98312	13,162	8 Billion	\$610,076	\$97,315	\$1,059
Silverdale	98315	1,259	91.7 Million	\$72,816	\$10,121	\$12
Bremerton	98337	3,288	297.8 Million	\$90,571	\$12,938	\$39
Hansville	98340	1,219	1.8 Billion	\$1,441,616	\$295,881	\$232
Indianola	98342	738	688.1 Million	\$932,391	\$200,296	\$91
Keyport	98345	252	280.8 Million	\$1,114,175	\$327,589	\$37
Kingston	98346	3,865	4.8 Billion	\$1,248,691	\$233,304	\$636
Olalla	98359	1,810	1.9 Billion	\$1,022,281	\$275,785	\$244
Port Orchard	98366	13,781	8 Billion	\$577,712	\$100,707	\$1,050
Port Orchard	98367	10,830	11.2 Billion	\$1,035,000	\$255,406	\$1,478
Poulsbo	98370	12,139	12.4 Billion	\$1,020,964	\$250,862	\$1,634
Seabeck	98380	1,697	\$2.1Billion	\$1,243,401	\$287,699	\$278
Silverdale	98383	7,946	6.5 Billion	\$819,831	\$119,232	\$859
Suquamish	98392	1,377	997.1 Million	\$724,094	\$145,344	\$132
Belfair	98528	3,842	\$3.1Billion	\$793,987	\$141,858	\$402
Tahuya	98588	855	724.5 Million	\$847,373	\$202,465	\$96

#### VIEW THE FULL STUDY AT WWW.LEAVE10.ORG/KITSAP



#### 2017 Kitoan Aron Transfer of Woolthill

### **Contact Information**

Kol Medina – CEO/President Kitsap Community Foundation 360-698-3622 | kol@kitsapfoundation.org